

Wood Green Academy Ofsted Performance Data

All images, date and information are from https://www.compare-school-performance.service.gov.uk/school/136616/wood-green-academy/secondary

Key Stage 4

Progress 8 Score

The academic progress that pupils make from the end of key stage 2 to the end of key stage 4. This is based on 8 qualifications.

Progress 8 score ?

The academic progress that pupils make from the end of key stage 2 to the end of key stage 4. This is based on 8 qualifications.

The banding for this school or college is 'average' because the confidence interval spans both above and below 0.

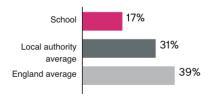
Banding	AVERAGE
Score	-0.1
Confidence interval ?	-0.27 to 0.08

Percentage of Pupils entering the English Baccalaureate (EBacc)

A pupil is considered to have entered for the English Baccalaureate if they entered for qualifications in English, maths, sciences, a language and either history or geography.

Entering EBacc ?

A pupil is considered to have entered for the English Baccalaureate if they entered for qualifications in English, maths, sciences, a language and either history or geography.



Pupils Destinations- percentage of students staying in education or employment after KS4

This shows the number of pupils who either stayed in education or went into employment after finishing key stage 4 (after year 11, usually aged 16).

Staying in education or entering employment ?

This shows the number of pupils who either stayed in education or went into employment after finishing key stage 4 (after year 11, usually aged 16).

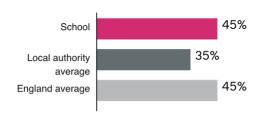


For more information about pupils destinations please visit the following link: https://www.compare-school-performance.service.gov.uk/school/136616/wood-green-academy/secondary/pupil-destination

This tells you the percentage of pupils who achieved grade 5 or above in English and maths GCSEs.

Grade 5 or above in English & maths GCSEs ?

This tells you the percentage of pupils who achieved grade 5 or above in English and maths GCSEs.

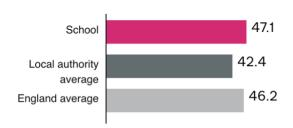


Attainment 8 score

Schools get a score based on how well pupils have performed in up to 8 qualifications.

Attainment 8 🔞

Schools get a score based on how well pupils have performed in up to 8 qualifications.



For details about Progress 8 and Attainment score by subject areas please click on the following link: https://www.compare-school-performance.service.gov.uk/school/136616/wood-green-academy/secondary/progress-8-and-attainment-score-by-subject-areas

Key Stage 5 Performance Data (16 to 18):

Attainment

All screenshots are from: https://www.compare-school-performance.service.gov.uk/school/136616/wood-green-academy/16-to-18/advanced-level-aualifications?accordionstate=0|1|2

For more information please also visit: https://www.compare-school-performance.service.gov.uk/school/136616/wood-green-academy/16-to-18/advanced-level-qualifications?accordionstate=0|1|2

Alevels

101 students

These figures are based on students who entered at least one A level or AS level. A levels are available in a wide range of subjects, including English, maths, sciences, languages and humanities. The primary purpose of A levels is to prepare students for degree-level study at university.

Average result ?

	Average result	Points
School / college	В-	35.99
Sandwell state-funded schools / colleges	С	30.7
England all schools schools / colleges	В	38.87

► Additional data

▶ <u>Disadvantaged students</u>

% of students completing their main study programme ?

Number of students enrolled to study mainly A levels: 95



Academic qualifications (including A levels)

101 students

Academic qualifications include A levels but also other 'level 3' academic qualifications such as International Baccalaureates and Pre-U. These figures are based on students who were entered for at least one academic qualification that takes the same amount of time to study as an AS level or above.

Average result 🔞

	Average result	Points
School / college	В-	36.04
Sandwell state-funded schools / colleges	С	30.7
England all schools schools / colleges	В	39.04

- ► Additional data
- ▶ <u>Disadvantaged students</u>

% of students completing their main study programme ?

Number of students enrolled to study mainly academic qualifications: 95



Applied general qualifications (broad vocational qualifications)

48 students

Applied general are qualifications that provide broad study of a vocational area. They are designed to lead to higher education and they include areas such as performing arts, business and health and social care. See <u>technical and vocational qualifications</u> for more details.

Average result ?

	Average result	Points
School / college	Dist+	39.2
Sandwell state-funded schools / colleges	Dist-	30.12
England all schools schools / colleges	Dist-	31.98

- ► <u>Additional data</u>
- ▶ <u>Disadvantaged students</u>

% of students completing their main study programme ?

Number of students enrolled to study mainly applied general qualifications: 22



Retention

The data below, is taken from the latest Wood Green Academy's Inspection data summary report.

Retention on main study programmes

	2019	2022
A level	86% of 113 students	98% of 95 students
Applied general	60% of 10 students	91% of 22 students
Tech level	No students	No students
Tech certificate	No students	No students

Destinations

Student destinations after 16 to 18 (2021 leavers)

Students reaching the end of 16 to 18 study in 2021 and staying in education or employment for at least 2 terms after this. This is provisional data published in October 2023.

▶ More info

Students progressing to education or employment

Total number of students: 90



Student destinations after 16 to 18 (2021 leavers)

Breakdown of all students ?	School / college	Local authority	England
Number of students	90	2,653	436,400
Students staying in education ?	76%	53%	51%
Students entering apprenticeships ?	6%	5%	7%
Students entering employment ?	10%	18%	24%
Students not in education or employment for at least two terms after study ?	8%	19%	13%
Destination unknown ?	1%	5%	5%
Students that took advanced level qualifications (level 3) during 16 to 18 study	0		
Number of students	87	2,025	349,149
Students staying in education ?	78%	63%	61%
Students entering apprenticeships ?	5%	4%	5%
Students entering employment ?	9%	17%	23%
Students not in education or employment for at least two terms after study ?	7%	12%	8%
Destination unknown ?	1%	3%	3%
Students that took intermediate level qualifications (level 2) during 16 to 18 stud	y 😯		
Number of students	NA	237	36,515
Students staying in education ?	NA	26%	15%
Students entering apprenticeships ?	NA	9%	17%
Students entering employment ?	NA	22%	33%
Students not in education or employment for at least two terms after study ?	NA	34%	27%
Destination unknown ?	<u>NA</u>	9%	8%

Disadvantaged student destinations after 16 to 18 🔞

Non-disadvantaged students

Breakdown of all students 💡	School / college	Local authority	England
Number of disadvantaged students	21	1,635	344,716
Disadvantaged students staying in education ?	76%	56%	53%
Disadvantaged students entering apprenticeships 2	5%	5%	8%
Disadvantaged students entering employment 💡	5%	18%	25%
Disadvantaged students not in education or employment for at least two terms after study ?	SUPP	16%	10%
Destination unknown ?	SUPP	5%	5%

Students that took advanced level qualifications (level 3) during 16 to 18 study ?

Number of disadvantaged students	SUPP	1,270	288,169
Disadvantaged students staying in education 2	SUPP	65%	61%
Disadvantaged students entering apprenticeships (2)	SUPP	5%	5%
Disadvantaged students entering employment ?	SUPP	18%	24%
Disadvantaged students not in education or employment for at least two terms after study ?	SUPP	10%	7%
Destination unknown ?	SUPP	3%	3%

Students that took intermediate level qualifications (level 2) during 16 to 18 study 🔞

Number of disadvantaged students	<u>NA</u>	135	24,492
Disadvantaged students staying in education ?	NA	26%	15%
Disadvantaged students entering apprenticeships ?	<u>NA</u>	11%	19%
Disadvantaged students entering employment ?	<u>NA</u>	23%	35%
Disadvantaged students not in education or employment for at least two terms after study ?	<u>NA</u>	29%	22%
Destination unknown ?	<u>NA</u>	11%	8%

All screenshots are from (https://www.compare-school-performance.service.gov.uk/school/136616/wood-green-academy/16-to-18/student-destinations)

For details please click on the following link: https://www.compare-school-performance.service.gov.uk/school/136616/wood-green-academy/16-to-18/student-destinations